Japan Journal of Research



Assessment of the influence of the mean shear stress on multiaxial high-cycle fatigue of metallic materials

Tiago Lima Castro^{1*}, Marcos Venicius S Pereira¹, Fathi Aref Darwish²

¹Department of Chemical and Materials Engineering, Catholic University of Rio de Janeiro, RJ, Brazil

²Department of Civil Engineering, Fluminense Federal University, RJ, Brazil

Correspondence

Tiago Lima Castro

Department of Chemical and Materials Engineering, Catholic University of Rio de Janeiro, RJ, Brazil.

E-mail: tiagocastrobl@gmail.com Orchid: https://orcid.org/0000-0002-9269-3574

- Received Date: 15 Mar 2021
- Accepted Date: 01 Apr 2001
- Publication Date: 20 Apr 2021

Copyright

© 2021 Science Excel. This is an openaccess article distributed under the terms of the Creative Commons Attribution 4.0 International license.

Introduction

A study has been carried out to assess the influence of a superimposed mean shear stress on the capability of some multiaxial high cycle fatigue criteria. Five critical plane-based criteria, namely Matake (M), Susmel & Lazzarin (S&L), Findley (F), Carpinteri & Spagnoli (C&S) and Liu & Maĥadevan (L&M) [1-5] were investigated deriving from their own equations the dependence of the fatigue resistance limit in shear stress loading as function of the mean shear stress. Seven different loading conditions reported in previous studies as critical relative to 42CrMo4 and 34Cr4 steel alloys have been considered [6]. Such loading conditions, which are expected to lead the materials to the threshold of failure in the order of one million cycles, were applied to the previously mentioned criteria (M, S&L, F, C&S and L&M), as well of being applied to a mesoscopic scale-based criterion proposed by Papadopoulos (P) [6]. Since Papadopoulos' criterion, in agreement with well-established experimental observations [7-9], is independent of mean shear stress, it seems appropriate to conclude that the inclusion of the mean shear stress in the criteria should exert a negative influence on the fatigue behaviour predictive capability. While Matake, S&L and L&M do not present a dependence of the fatigue resistance on the mean shear stress, Findley and C&S had such a dependence derived and evidenced as curve plots. Defining an error index, it is possible to use the criteria's outputs to confirm whether the models independent of mean shear stress present a better fatigue predictive capability.

Calculation procedures

Several reviews of some commonly used multiaxial high cycle fatigue damage criteria, including stress-based models, can be found in the literature [2,6,10-13]. The selected critical plane-based criteria (M, S&L, F, C&S and L&M) [2,6-8,10-12] were considered in pure torsion loading, where the normal stress amplitude $\sigma_a = 0$ and the shear stress amplitude τ_a corresponds to the fatigue resistance limit in shear t_1 . A modified version of C&S was also considered [14].

By deriving the dependence of the fatigue resistance limit from each criterion's equation, Matake and S&L present the fatigue resistance limit in shear t_{\perp} as independent of a mean shear stress $\tau_{\rm m}$. This is a direct consequence of the fact that the critical plane is oriented in such a way that the normal stress acting on the critical plane is nil and the shear stress amplitude corresponds to the fatigue resistance limit in shear t_{\perp} .

Following the same procedure, Findley eventually presents a dependence of the fatigue resistance limit on the mean shear stress. Once evaluated the critical plane's orientation, the criterion can be reduced to equation (1), where k and f are constants to the model.

$$\sqrt{\tau_a + k\left(\tau_a + \tau_m\right)} \le f \tag{1}$$

At torsion fatigue limit, $\tau_a = t_{-1}$, yielding equation (2).

$$t_{-1} = -\frac{k^2 \tau_m}{\left(1 + k^2\right)} + \sqrt{\frac{k^4 \tau_m^2}{\left(1 + k^2\right)^2} - \frac{k^2 \tau_m^2 - f^2}{\left(1 + k^2\right)}}$$
(2)

In regards to both C&S and modified C&S, in pure torsion loading the fracture plane is $\varphi_f = \pi/2$, meaning that the critical plane is given by $\varphi_c = \pi/2 - \delta$, where δ is exclusively dependant on material properties [1,2,13-15]. This reduces the stresses acting on the critical plane to $C_a = \tau_a \sin(2\delta)$, $N_a = \tau_a \cos(2\delta)$ and $N_m = \tau_m \cos(2\delta)$. By substituting such values in both C&S and modified C&S, one may encounter equations (3) and (4), where f_{-1} and f_{-1} are the fatigue resistance limits, respectively for bending and torsion loadings, τ_m is the mean shear stress and σ_u is the ultimate tensile stress.

$$t_{-1} = f_{-1} - \tau_m \tag{3}$$

$$t_{-1} = f_{-1} \left(1 - \frac{\tau_m}{\sigma_u} \right) \tag{4}$$

Citation: Castro TM, Pereira MVS, Darwish FA. Assessment of the influence of the mean shear stress on multiaxial high-cycle fatigue of metallic materials. Japan J Res. 2021;2(2):1-2

As to the L&M criterion, it can also be applied to pure torsion loading yielding the same C_a , N_a and N_m evaluated in the C&S model. By determining δ [1] and by substituting $\tau_a = t_{-1}$ one finds that $t_{-1} / f_{-1} = 1 / \sqrt{3}$, meaning that the fatigue resistance limit t_{-1} in torion is independent of τ_m , with the limitation of being a fixed fraction of the fatigue resistance limit f_{-1} for normal loadings.

Figure 1 demonstrates the dependence of the fatigue resistance limit on the mean shear stress according to C&S, Modified C&S and Findley. The curves were obtained for a hard steel considering $f_{-1} = 313.19 MPa$, $t_{-1} = 196.2 MPa$ and $\sigma_u = 704.1 MPa$.

In an effort to evaluate the influence of $\tau_{\rm m}$ on the applicability of the selected models, a number of experimental constant amplitude cyclic loading conditions encountered in the literature were considered [6,16]. Such loading conditions are relative to two alloy steels (42CrMo4 and 34Cr4) and they correspond to the fatigue limit state above which fatigue failure occurs and below which fatigue-life extends over a very high number of cycles (theoretically infinite-life). Tables 1 and 2 indicate the loading conditions as well

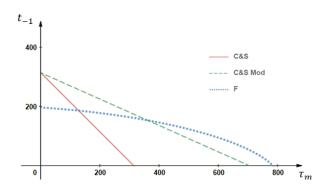


Figure 1. Variation of the fatigue resistance limit in pure torsion, t_{-1} , with the mean shear stress τ_m .

as the material properties considered for each steel alloy.

The error index can be defined as shown in equation (5). It will be used essentially to compare the left hand side of the criteria's main equation to its right hand side. The LHS is associated to the driving force to failure, i.e. it is associated to the loading conditions applied to the material. On the other hand, the LHS is related to the material's fatigue resistance limits.

$$I = \frac{LHS - RHS}{RHS} \times 100\% \tag{5}$$

Since the given loading conditions are expected to lead the material to a critical condition where failure is on the threshold of taking place (in the order of one million cycles), error indices *I* tending to zero indicate that the criterion in question is in good agreement with the expected fatigue behaviour. In addition, positive *I* values are indicative of fatigue failure in a situation where failure is not observed, hence the criterion is considered to be conservative. On the other hand, negative *I* values indicate that the adopted criterion is non-conservative, as it may permit an increase in the applied loads, leading to higher risk of failure [17].

Results and discussion

The error index values were obtained for all seven loading conditions, evaluated according to each criteria (M, S&L, F, C&S, Mod C&S and L&M) including the mesoscopic scale-based criterion proposed by Papadopoulos (P) [6,18,19]. The latter is independent of critical plane evaluation, and its equation itself does not consider the influence of mean shear stress. All error indices are available on Figures 2 and 3 [20]. S&L may also be referred to as Modified Wöhler Curve Method (MWCM).

Matake yielded I values ranging from-9% to 22%, which is a range much wider than -6% to 8% normally encountered for combined fully reversed bend and torsion loadings where no mean shear stress is applied. This suggests that the inclusion of the mean shear in the model's equation indeed exerts a negative influence. It is important to observe that 5/7 error indices yielding from Matake are situated within -10% and 10% range, signalling fair predictive capability of the criterion in the presence of mean shear stress.

With I values ranging from 0% to 17%, the S&L criterion is shown to be conservative, with 4/7 of the I values within the $\pm 10\%$ range, indicating fairly good capability. As to Findley,

Table 1 . Loading conditions applied for	42CrMo4, where	f ,=398 MPa, t ,=.	$260 MPa$ and $\sigma = 1025 MPa$
8 11 3	,	-1 -1	u

Loading condition	σ _a [MPa]	σ _m [MPa]	τ _a [MPa]	τ _m [MPa]	β [°]
1	266	0	128	128	0
2	283	0	136	136	90
3	333	0	160	160	180

Table 2. Loading conditions applied for 34Cr4, where $f_{.j}$ =410 MPa, $t_{.j}$ =256 MPa and σ_u =795 MPa

Loading condition	σ _a [MPa]	σ _m [MPa]	τ _a [MPa]	τ _m [MPa]	β [°]
1	316	0	158	158	0
2	314	0	157	157	60
3	315	0	158	158	90
4	355	0	89	178	0

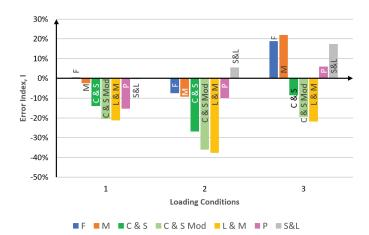


Figure 2. Error indices I for 42CrMo4 steel alloy

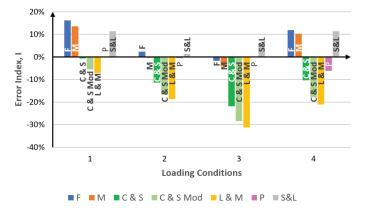


Figure 3. Error indices I for 34Cr4 steel alloy

I values range from -7% to 19%, which is a much broader range compared to the -1% to 11% reported for fully reversed bending and torsion loadings. Again, a negative influence on the model's predictive capability can be observed with the inclusion of the mean shear stress within the criterion. Findley, however, presented 5/7 of the error indices situated within the $\pm 10\%$ range, indicating fairly good capability.

As to C&S, modified C&S and L&M criteria, the I values obtained ranged from -38% to -1%, where for fully reversed bend and torsion loadings the I values were expected to range between -2% and 9% [6,17]. Thus, one can conclude that, except for four I values, the remaining 17/21 of the I values are significantly below -10%, indicating a fairly low predictive capability.

In regards to Papadopoulos, the I values ranged from -15% to 6%, indicating its predictive capability is far superior compared to the other criteria. For the 34Cr4 steel, the error indices are close to nil.

Conclusions

- Findley and C&S incorrectly predict a fatigue resistance limit in pure torsion dependant on the mean shear stress. According to L&M, the fatigue resistance limits in bend and torsion are restricted to a constant ratio $t_{-1}/f_{-1} = 1/\sqrt{3}$. For Matake and S&L, the fatigue resistance limit is independent of the mean shear stress.
- For combined bending and torsional loadings, the mean shear stress is one of the loading parameters and therefore is accounted for when the critical plane-based

- models are predicting fatigue behaviour.
- Papadopoulos' criterion, which does not depend on the mean shear stress, possesses the predictive capability superior to the others in the presence of mean shear stress.
- Therefore, it seems appropriate to propose that, in the presence of mean shear stress, multiaxial high cycle fatigue behaviour can be more safely evaluated by adopting mesoscopic scale-based criteria instead of the critical plane-based criteria considered in the present study.

Acknowledgements

This research was developed within the scope of the Research and Technological Development of the Brazilian Electric Energy Sector Program regulated by ANEEL, with the support of the Eneva Companies - Pecém II Energy Generation S.A., Itaqui Energy Generation S.A., Parnaíba Energy Generation and Commercialization S.A. and Parnaíba II Energy Generation S.A

References

- Liu Y, Mahadevan S. Multiaxial high-cycle fatigue criterion and life prediction for metals. Int J Fatigue. 2005; 27: 790-800.
- 2. Carpinteri A, Spagnoli A. Multiaxial high-cycle fatigue criterion for hard metals. Int J Fatigue. 2001; 23: 135-45.
- 3. Matake T. An explanation on fatigue limit under combined stress. Bull JSME. 1977; 20: 257-63.
- Findley WN. A theory for the effect of mean stress on fatigue of metals under combined torsion and axial load or bending. J Engng Industry, Trans ASME. 1959; 81: 301-6 (1959).
- Susmel A, Lazzarin P. A bi-parametric Wöhler curve for high cycle multiaxial fatigue assessment. Fatigue Fract Engng Mater Struct. 2002; 25: 63–78
- Papadopoulos IV, Davoli P, Gorla C, Filippini M, Bernasconi M. A comparative study of multiaxial fatigue criteria. Int J Fatigue. 1997; 19: 219-35.
- Schijve J, Fatigue of Structures and Materials. Delft: Springer; 2009.
- 8. Fatemi A, Socie DF. A critical plane approach to multiaxial fatigue damage including out of phase loading. Fatigue Fract Eng Mater Struct. 1988; 11: 149-65.
- 9. Sines G. Behavior of Metals under Complex Static and Alternating Stresses. Metal Fatigue, edited by G. Sines and J.L. Waisman. New York: McGraw-Hill; pp. 145-69; 1959.
- 10. Garud YS. Multiaxial fatigue: a survey of the state-of-the-art. J Test Eval. 1981; 9: 165-78.
- 11. Wang YY, Yao WX. Evaluation and comparison of several multiaxial fatigue criteria. Int J Fatigue. 2004; 26: 17-25.
- 12. You BR, Lee SB. A critical review on multiaxial fatigue assessments of metals. Int J Fatigue. 1996; 18: 235-44.
- 13. McDiarmid DL. Fatigue under out-of-phase bending and torsion. Fatigue Fract Engng Mater Struct. 1987; 9: 457-75.
- Carpinteri A, Spagnoli A, Vantadori S, Bagni C. Structural integrity assessment of metallic components under multiaxial fatigue: the C-S criterion and its evaluation. Fatigue Fract Engng Mater Struct. 2013; 36: 870-83.
- Carpinteri A, Brighenti R, Spagnoli A. A fracture plane approach in multiaxial high cycle fatigue of metals. Fatigue Fract Engng Mater Struct. 2000; 23: 355-64.
- Zenner H, Heidenreich R, Richter IZ. Dauerschwing Festigkeit bei nichtsynchroner mehrachsinger beanspruchung. Werkstofftech. 1985; 16: 101; cited in Ref [3].
- 17. Pereira MV, Darwish FA, Teixeira MC, Gonçalves RA.

- Multiaxial high cycle fatigue criteria based on fracture plane identification: applicability to metallic materials. J Mater Engng Performance. 2019; 28: 4740-80.
- 18. Papadopoulos IV. Critical plane approach in high cycle fatigue: on the definition of the amplitude and mean value of the shear stress acting on the critical plane. Fatigue Fract Engng Mater
- Struct. 1998; 21: 269-85.
- 19. Papadopoulos IV. Long life fatigue under multiaxial loading. Int J Fatigue. 2001; 23: 839-49 (2001);
- 20. Castro TL, Pereira MV, Darwish FA. On the Influence of Mean Shear Stress on Multiaxial High Cycle Fatigue of Metallic Material. Materials Research. 2021; 24: e20200319.